APPENDIX 1

| CABINET | AGENDA ITEM No. |
|------------------|-----------------|
| 15 December 2008 | PUBLIC REPORT |

| Cabinet Member responsible:Councillor Sheila Scott Efficiency and Business Improvement Portfolio Holder | | der |
|---|---|------------|
| | Jo Proud – Strategic Improvement Manager, Strategic Improvement Division | Ext 452531 |

PERFORMANCE MONITORING REPORT – QUARTER TWO 2008-09

| | RECOMMENDATIONS | | | | |
|------------------------------------|---|--|--|--|--|
| FROM : | CMT Deadline Date : n/a | | | | |
| Cabinet is requested to note that: | | | | | |
| (i) (ii) | the performance of Corporate Plan priorities is progressing well against the targets set. there are some areas of concern within the wider LAA priorities, and that the effects of the credit crunch and the deepening recession may impact on the deliverability of some of the targets set. | | | | |
| (iii) | where areas of concern or potential risk to negative performance of targets have been identified, action plans either are in place or further review and analysis is being undertaken to ensure that robust action plans are put in place to minimise the negative performance and bring some areas back on track. | | | | |

ORIGIN OF REPORT 1.

ľ

1.1 This report is submitted to Cabinet following signoff from CMT on 18 November 2008.

2. PURPOSE AND REASON FOR REPORT

- 2.1 The purpose of this report is to provide Members with information on the performance of the council between the 1 July 2008 and 30 September 2008.
- 2.2 This report is for Cabinet to consider under its Terms of Reference no. 3.2.1 'to take collective responsibility for the delivery of all strategic Executive functions within the Council's Major Policy and Budget Framework and lead the Council's overall improvement programmes to deliver excellent services'.

TIMESCALE 3.

| Is this a Major Policy | NO |
|------------------------|----|
| Item/Statutory Plan? | NO |

4 BACKGROUND

CAA

- 4.1 As part of the new CAA framework, the new 196 National Indicators (NIs) will be the only means of measuring national priorities that have been agreed by Government. The new indicators will strengthen the incentives for closer partnership working to deliver joined-up outcomes because they will apply (where relevant) to other local partners such as Primary Care Trusts and police.
- 4.2 Departments are now reporting performance against the 196 NIs. A selection of the 196 NIs are allocated to and reported under the Corporate Plan objectives and the LAA priorities and this report shows how the Council is performing against those two areas.
- 4.3 There are also a number of NIs which do not report under the Corporate Plan and LAA and these are listed under the Comprehensive Area Assessment (CAA) section. These should be considered as work in progress during 208/09 as we move from the CPA to CAA regime.

5. **PERFORMANCE MONITORING REPORT 2008-09 QUARTER 2**

- 5.1 The purpose of this report is to provide Members with information on the council's performance between 1 July 2008 and 30 September 2008 against the three key areas stated below:
 - Corporate Plan
 - Local Area Agreement (LAA)
 - Comprehensive Area Assessment (CAA)
- 5.2 For the purposes of performance reporting we use a system of Red Amber Green (RAG) assessment:
 - Red means that the NI is not performing well and is potentially an area of risk
 - Amber means they are performing near a set tolerance (this will differ for each NI)
 - **Green** means that the NIs are performing well
- 5.3 For Quarter 2 the focus had been on ensuring that data is captured against all the NIs. For those NIs which only report on an annual basis we continue to focus on identifying substitute measures that provide an indication of performance so that we can report more regularly. We are now starting to see additional commentary being included on Performance Plus and this is allowing us to make better assessments of RAG status and carry out early intervention to mitigate any potential future issues. We would envisage that future Quarters will continue to provide more detailed and accurate assessments against all NIs.
- 5.4 The remaining sections of this report show progress in the 3 areas outlined in paragraph 5.1 above.

6. CORPORATE PLAN

6.1 CORPORATE PLAN PERFORMANCE HEADLINES:

- Focus for Quarter 2 has been on capturing data and monitoring performance of the 139 Corporate Plan Indicators, of which 100 are NI's and 39 are local PCC Indicators
- 9 indicators have improved performance,116 indicators have remained static in performance and 14 indicators have no data (i.e. annual measures or awaiting place survey targets) however substitute proxy measures have now been put in place to enable supporting commentary to be recorded in the absence of actual data, to help monitor the performance of these indicators.
- Overall 3 out of 5 priorities are on target with 2 showing negative performance direction of travel since Quarter One.
- Indicators are challenged by the Strategic Improvement Team to ensure accuracy of data provided

6.2 Performance, status and direction of travel against the five priorities as follows:

Table 1 – Quarter 2 Performance of the Five Corporate Plan Priorities

| Plan to deliver a safe and attractive environmentally friendly city | G | We are continuing to perform well across all objectives falling under this strategic priority. Significant improvements in satisfaction levels with street cleansing and refuse collections have been captured through surveys via the Bulk Collection Service. Partnership initiatives focusing on reducing crime will help to build upon the continued success of Weeks of Action. Previous gaps in data have now been addressed which will enable more accurate and efficient reporting on performance. |
|---|---|---|
| Achieve the best possible health and well-being | | Progress against targets is mixed with some areas of good performance and some areas of concern. There are clear action plans for those areas under-performing with lead officers responsible for their delivery. Data gaps remain and ongoing work to develop proxy measures wherever possible is essential to provide a higher level of assurance around delivery of the targets". |
| Make Peterborough a better place in which to live and work | | Good progress is being made in key areas of this priority and performance remains largely within tolerances. |
| To provide high quality opportunities for learning and ensure children are safe | G | Overall, there has been excellent progress in a number of key areas of delivery, including NEET figures, first-time entrants into the Youth Justice System and the delivery of core assessments within Children's Social Care. Quarter 2's data is promising and a major programme of change and development is ongoing within Children's Services which will continue to ensure services are effective and efficient. |
| Being accessible effective and efficient | G | Whilst the majority of performance is in line with targets, the credit crunch is impacting on asset disposal plans. Significant service improvements continue in Peterborough Direct |

7. LOCAL AREA AGREEMENT (LAA)

- 7.1 The LAA comprises 4 priorities:
 - Creating Strong and Supportive Communities
 - Creating the UK's Environment Capital
 - Creating Opportunities, Tackling Inequalities
 - Delivering Substantial and Sustainable Growth
- 7.2 Each of these priorities comprises 4 outcomes which are managed by Outcome Lead Officers. There are a total of 81 NIs allocated across the LAA outcomes and then aggregated and reported against the 4 priorities.
- 7.3 To monitor and report on the key indicators for the local strategic partnership a group of representatives from key partners (Police, Fire, PCT and PCC) meet on a monthly basis and are know as the Performance Hub. At each hub session each NI in the LAA is reviewed and assessed. Performance is then reported to the Greater Peterborough Partnership (GPP) via a performance reporting pack and performance dashboard. The former gives details of performance against priorities, outcomes and NIs and the latter picks out the key highlights and focuses on specific risks being addressed by the GPP.
- 7.4 Risk areas are addressed and reported on, identifying what the problem is, why there has been poor performance, what potential solutions are and recommendations for action.

7.5 LAA PERFORMANCE HEADLINES

- Focus on Quarter 2 has been around delivery action planning across all LAA National Indicators.
- Indicators within the Outcome for 'Building Community Cohesion' (NI 001, NI 013 and NI 035) were submitted for challenge. Areas of risk were identified and recommendations made to ensure that there are robust action plans in place to deliver the indicators within this Outcome.
- All 16 Outcome Lead Officers are now in place to ensure that we have a strong team to deliver the commitment and challenge required for the LAA
- Solution Centre design and framework were signed off. Programme 1 (Theft from Vehicle Crime) is due to commence early October, with key stakeholders across all partner organisations. Future programmes up to the end of year are being identified.
- 7.6 Attached in Annex A is a list of the LAA Indicators that underpin the RAG assessments in the GPP exec reporting pack (Annex B) and comments within Table 2.

7.7 Performance, status and direction of travel against the four priorities as follows:

Table 2 – LAA Quarter 1 Performance of the 4 Priorities

| | I | |
|-----------------|-------|---|
| Creating Strong | • | |
| & Supportive | • | |
| Communities | | acquisitive targets are of concern. |
| | R * | (part el cenede) lequiente el mile) le being |
| | | put forward to the Solution Centre to be worked through with |
| | | partners. Building Community Cohosion Amber |
| | • | |
| | • | Positive development has been made in relation to NI 001 in particular the Millfiled and New England Project which has |
| | | completed Street Level Task Force. Visual improvement to the |
| | | neighbourhood situation in the area has been reported. |
| | | |
| | | |
| | | approach in delivering neighbourhood services and reaching our |
| | | communities. This will deliver recommendations by Christmas 2008 |
| | | with implementation taking place in January 2009. |
| | | |
| | | |
| | | city with its usual emphasis on community engagement and |
| | | participation. Street Leaders pilot scheme has been reviewed and is |
| | | due to be rolled out across all areas of the City. |
| Creating the | • | |
| Country's | | Overall Consumption of Natural Resources - Green |
| Environment | G | Indicators within this outcome are performing well |
| Capital | | Our overall recycling performance hit over 50% recycling across the |
| | | city. |
| | • | |
| | • | That elements a moori, annou at encountaging robal reelacinte to enint to |
| | | more sustainable travel modes, received widespread coverage in |
| | | the local media following exhibitions and a Peterborough City |
| | | Council (PCC) staff car-free day. It is intended to encourage wider |
| | | commitment from partners to Department for Transport targets and there is a very encouraging shift away from children travelling to |
| | | school by car. The Department for Transport released NI 198 Mode |
| | | of travel to school data and this evidenced excellent results for |
| | | Peterborough. |
| | | |
| | | |
| | | Eco-Innovation centre and Enviro-Cluster which, despite the |
| | | economic downturn, is performing at target. It is predicted that there |
| | | may be a period of slow growth through these tough economic times |
| | | when businesses may be reluctant to set-up or relocate, though we |
| | | are currently on-target. |
| | • | |
| | • | |
| | | satisfaction levels in Street Cleansing through the survey results |
| | | collected by Peterborough Direct via the Bulky Waste Collection |
| | | service. The Environment Capital Partnership focussed on |
| | | sustainable transport at its September meeting and also approved |
| | | the allocation of £75K LPSA reward grant to a range of prioritised |
| | | projects aimed at achieving LAA outcomes. |

| Creating | Dragroop against targets where date is complete is mixed with some |
|-----------------------------|---|
| Creating | Progress against targets where data is complete is mixed with some good areas of performance and the challenging areas have clear |
| Opportunities – | good areas of performance and the challenging areas have clear actions to bring them back on track |
| Tackling | Regenerating Neighbourhoods - Red |
| Inequalities | In order to progress this outcome and in common with other |
| | outcomes, we are in need of a reinvigoration of the neighbourhood |
| | agenda which is clearly high on the list of priorities. |
| | A workshop to kick-start this has been arranged for mid November. |
| | In the meantime the impact of the present economic downturn will |
| | undoubtedly also have an effect on the achievability of NI 153 in |
| | terms of the availability of employment (this will also impact on the |
| | adult skills agenda and work is underway to address this jointly and |
| | in conjunction with large employers). |
| | Improving Health - Red |
| | Overall the performance of the Improving Health target indicators |
| | has declined since August. This is due to a number of reasons: |
| | some indicators are only reported annually, a number are still |
| | subject to no data being available yet and a routine delay in data |
| | return. |
| | The Department of Health teenage pregnancy national support team undertook a review of the Peterborough Teenage pregnancy |
| | strategy and recommendations are being incorporated into future |
| | activities. |
| | Supporting Vulnerable People - Amber |
| | September performance continues to reflect an amber status. We |
| | have established that delivery of Individual Budgets is fundamental |
| | to the success of this outcome area, as the increased awareness |
| | and choice of services will improve access and support for a |
| | number of vulnerable groups. This will therefore be a key area of |
| | focus in achieving numerous indicators, and the high level of staff |
| | resource committed to this work reflects this. |
| | Improving Skills in Education - Amber |
| | • There are considerable difficulties experienced within this outcome |
| | nationally with the collection of data. Further data sets are expected |
| Dolivoring | In October There are serious challenges within this priority with the current |
| Delivering Substantial & | declining state of the market which will throw serious concerns over |
| | the deliverability of the economic and housing targets set in the LAA |
| Sustainable | 2008/11. |
| Growth | Increasing Economic Prosperity - Red |
| | Against a backdrop of rising unemployment nationally and fragile |
| | business confidence, Peterborough faces a significant challenge in |
| | meeting the overall employment target |
| | Creating Better Places to Live - Green |
| | • The delivery of affordable homes is performing strongly with the |
| | continued expectation that it will exceed the target. It is less easy to |
| | assess the trend with regard to private sector housing, despite the |
| | anticipation that building rates will slow as a result of the credit |
| | crunch, as the 2008/09 overall housing start on site and completion figures to date are not markedly at variance with those for 2007/08. |
| | |
| | Building the Infrastructure of the Future - Amber |
| | The recent Action Planning exercise has identified a number of |
| | resource issues that need to be managed to ensure continued |
| | progression of this outcome. Overall it is considered that this |
| | outcome is on target relative to 1 st year aims. |
| | Safe, Vibrant City & Neighbourhood Centres - Red |
| | Key projects within the Outcome are progressing well: the Public |
| | Realm Implementation is at advanced design stage. Other |

| initiatives, such as the Living over the Shop scheme to increase residential provision within the city are awaiting recruitment and resource commitment. Recruitment is currently underway in Opportunity Peterborough to provide key resources to deliver elements of the action plan. Once these are embedded, key initiatives currently on hold can be progressed. |
|--|
| |

- 7.8 Details of overall LAA performance (Reporting Pack) is attached in Annex B
- 7.9 A number of NI's within the LAA were selected for further analysis and review. Attached in Annex C are details of NI's where further analysis have been carried out and recommendations made.

Table 3 – LAA NI's selected for Further Analysis in Quarter 2

| Measure | Description | Actual | Target |
|---------|---|---------|--------|
| NI 001 | % of people who believe people from different backgrounds get on well together | No Data | 66% |
| NI 013 | Migrants' English language skills and knowledge | No Data | твс |
| NI 035 | Building resilience to violent extremism | 2 | 3 |

8. COMPREHENSIVE AREA ASSESSMENT (CAA)

8.1 The CAA is replacing the Comprehensive Performance Assessment (CPA) which is currently in its last year. While it is early days and work is ongoing to assess the impact, we are reviewing performance against all 196 NIs as part of our preparation for the introduction of CAA.

8.2 CAA QUARTER 2 HEADLINES

- Focus on capturing data and monitoring performance on all the 196 National Indicators including sub-measures the total is 232 (2 have been deleted)
- 16 indicators will not be measured until 2009 (deferred /awaiting place survey targets).
- 12 measures are performing off target, these areas are being reviewed to ensure completeness and accuracy of data and clear action plans put in place to bring them back on track
- Data Quality Assessment for the organisation has improved from Level 2 to Level 3
- 8.3 As with the LAA, we have selected a number of NIs for further analysis where we have identified potential areas of risk. Attached in Annex D is the detail of the NI's that have been analysed in this Quarter and recommendations made.

Table 4 – CAA NI's selected for Further Analysis in Quarter 2

| Measure | Description | Actual | Target |
|---------|--|--------|--------|
| NI 111 | First Time Entrants into YJS | 35 | 27 |
| NI 132 | Timeliness of social care assessment (of all adults) | 75 | 85 |
| NI 181 | Time taken to process Housing Benefit/Council Tax Benefits new claims & change events | 21.83 | 18.00 |
| NI 016 | Serious Acquisitive Crime (SAC) | 29.59 | 30.14 |
| NI 113i | % of pop. aged 15 – 24 accepting a test/screen for Chlamydia | 174 | 270 |
| NI 118 | Take up of formal childcare by low-income families | 18.00 | 21.00 |

9. ANTICIPATED OUTCOMES

9.1 For Cabinet to note the content of the report.

10. REASONS FOR RECOMMENDATIONS

10.1 Failure to monitor performance would mean that Cabinet would not be able to ensure that the council was working in an efficient and effective manner.

11. ALTERNATIVE OPTIONS CONSIDERED

11.1 This report was presented for monitoring purposes.

12. BACKGROUND DOCUMENTS

12.1 None.

Annex A - LAA Performance Indicators

| LAA | PERFOR | MANCE INDICATORS with Descriptors |
|-----|------------|--|
| R | | trong & Supportive Communities |
| G | Making Pe | terborough Safer |
| G | NI 017 | Perceptions of anti-social behaviour |
| Α | NI 032 | Repeat incidents of domestic violence |
| A | NI 016 | Serious acquisitive crime rate |
| G | NI 020 | Assault with injury crime rate |
| R | NI 030 | Re-offending rate of prolific and priority offenders |
| | NI 033(i) | Arson incidents (Primary Fires) |
| | NI 033(ii) | Arson incidents (Secondary Fires) |
| | NI 040 | Drug users in effective treatment |
| | NI 047 | People killed or seriously injured in road traffic accidents |
| | NI 111 | First time entrants to the Youth Justice System aged 10 – 17 |
| | | ommunity Cohesion |
| | NI 001 | % of people who believe people from different backgrounds get on well together |
| | | Migrants English language skills and knowledge |
| Α | NI 035 | Building resilience to violent extremism |
| | | ng Local Communities |
| | NI 004 | % of people who feel they can influence decisions in their locality |
| | NI 006 | Participation in regular volunteering |
| | | ride in Peterborough |
| | | Live, Work and Play |
| | NI 002 | % of people who feel that they belong to their neighbourhood |
| Α | | pportunities, Tackling Inequalities |
| | - | ing Neighbourhoods |
| | NI 153 | Working age people claiming out of work benefits in the worst performing neighbourhoods |
| | NI 187 | Tackling fuel poverty – people receiving income based benefits living in low energy efficiency homes |
| | Improving | |
| | NI 008 | Adult participation in sport |
| | NI 039 | Rate of hospital admissions per 100k for Alcohol-harm |
| | NI 056 | % of children in Year 6 with height and weight recorded who are obese |
| | NI 056(i) | % of children in Year 6 with height and weight recorded who are obese |
| | NI 056(ii) | % of children in Year 6 with height and weight recorded who are obese |
| | NI 112 | Under 18 conception rate |
| | NI 120 | All-age all cause mortality rate |
| | NI 121 | Mortality rate from all circulatory diseases at ages under 75 |
| | | Stopping smoking |
| | | g Vulnerable People |
| | NI 054 | Services for disabled children |
| | NI 050 | Emotional health of children |
| | NI 059 | % of Initial assessments for children's social care carried out within 7 working days of referral |
| | NI 060 | % of Core assessments for children's social care that were carried out within 35 working days |
| | NI 063 | Stability of placements of looked after children: length of placement |
| | NI 130 | Social Care clients receiving Self Directed Support (Direct Payments and Individual Budgets) |
| | NI 135 | Carers receiving needs assessment or review and a specific carer's service, or advice and information |
| | | People over 65 who say that they receive the information, assistance & support needed to exercise choice and control to live |
| R | NI 139 | independently |
| G | NI 142 | Number of vulnerable people who are supported to maintain independent living |
| R | NI 150 | Adults receiving secondary mental health services in employment |
| Α | Improving | Skills & Education |
| G | NI 072 | Achievement of at least 78 points across the Early Years Foundation Stage |
| A | NI 073 | Achievement at level 4 or above in both English and Maths at Key Stage 2 (Threshold) |
| | NI 074 | Achievement at level 5 or above in both English and Maths at Key Stage 3 (Threshold) |
| A | NI 075 | Achievement of 5 or more A*-C grades at GCSE or equivalent including English and Maths (Threshold) |
| | NI 079 | Achievement of a Level 2 qualification by the age of 19 |
| R | NI 083 | Achievement at level 5 or above in Science at Key Stage 3 |

| LA | A | PERFORM | ANCE INDICATORS with Descriptors |
|----|---|-------------------|---|
| | G | NI 087 | Secondary school persistent absence rate |
| | Α | NI 092 | Narrowing the gap between the lowest achieving 20% in the Early Years Foundation Stage Profile and the rest |
| | Α | NI 093 | Progression by 2 levels in English between Key Stage 1 and Key Stage 2 |
| | Α | NI 094 | Progression by 2 levels in Maths between Key Stage 1 and Key Stage 2 |
| | А | NI 095 | Progression by 2 levels in English between Key Stage 2 and Key Stage 3 |
| | | NI 096 | Progression by 2 levels in Maths between Key Stage 2 and Key Stage 3 |
| | | NI 097 | Progression by 2 levels in English between Key Stage 3 and Key Stage 4 |
| | | NI 098 | Progression by 2 levels in Maths between Key Stage 3 and Key Stage 4 |
| | | NI 099 | Children in care reaching level 4 in English at Key Stage 2 |
| | | NI 100 | Children in care reaching level 4 in Maths at Key Stage 2 |
| | | NI 101 | Children in care achieving 5 A*-C GCSEs (or equivalent) at Key Stage 4 (including English and Maths) |
| | | NI 107 | Key Stage 2 attainment for Black and minority ethnic groups |
| | | NI 107 NI 117 | 16 to 18 year olds who are not in education, training or employment (NEET) |
| | | NI 162 | Learners achieving an Entry Level 3 qualification in numeracy |
| | | NI 163 | Working age population qualified to at least Level 2 or higher |
| | | NI 165 | Working age population qualified to at least Level 2 of higher |
| | | | |
| G | | - | K's Environment Capital |
| | | - | y Natural Resources |
| | | | % residents effecting climate change |
| | | | % natural resources - focused education |
| | | NI 186 | Per capita CO2 emissions in the LA area |
| | | NI 192 | % of household waste recycled and composted |
| | | NI 193 | % Municipal waste land filled |
| | | - | Use of Sustainable Transport |
| | | NI 175 | Access to services and facilities by public transport, walking and cycling |
| | | NI 177 | Local bus passenger journeys originating in the authority area |
| | | NI 198 | Children travelling to school by car |
| | | - | ur Environmental Sector |
| | | | EGS sector companies |
| | | - | terborough Cleaner & Greener |
| | | NI 195a | Improved street and environmental cleanliness (litter) |
| | | NI 195b | Improved street and environmental cleanliness (detritus) |
| | | NI 195c | Improved street and environmental cleanliness (fly posting) |
| | | NI 195d | Improved street and environmental cleanliness (graffiti) |
| | | NI 196 | Improved street and environmental cleanliness – fly tipping |
| | | NI 197 | Improved local biodiversity – proportion local sites with positive conservation management |
| R | | | I & Truly Sustainable Growth |
| | | - | Economic Prosperity |
| | | NI 151 | Overall employment rate (working age) |
| | | NI 166 | Average earnings of employees in the area |
| | | NI 167 | Congestion – average journey time per mile during the morning peak |
| | | NI 171 | VAT registration rate |
| | | | Average earnings of residents |
| | | U | etter Places to Live |
| | | NI 154 | Net additional homes provided |
| | | NI 155 | Number of affordable homes delivered (gross) Decent homes |
| | | | |
| | | NI 188 | e Sustainable Infrastructure of the Future |
| | | | Planning to adapt to climate change |
| | | - | afe & Vibrant City Centre & Sustainable Neighbourhood Centres Number of units of residential development |
| | | GO4a | No City Centre Empty frontages |
| | R | GO4b GO4c | Footfall figures Rivergate & Queensgate |
| | K | 00 4 0 | |

GPP/ LAA Reporting Pack September 2008



Priority Comments

Creating Strong & Supportive Communities (SSC) Paul Phillipson September 2008 Making Peterborough Safer: Marketing and Communications package for the Safer and Stronger Peterborough Partnership is progressing well with a formal review by the PSP checking all the hallmarks of effective partnership receiving an excellent review. The serious acquisitive crime sub element of Vehicle crime is currently being worked through the Solution Centre with excellent buy-in from partners. Empowering Local Communities: New outcome lead will give renewed drive and vigour within this area along with a restart of the Neighbourhood Investment Strategic Partnership. There is excellent work being conducted on the roll out of street leaders and the continued weeks of action. Building Pride In Peterborough: Perception Peterborough event went extremely well with broad

Peterborough event went extremely well with broad participation and the results of the event will continue to inform this area of business. It has also brought all parties closer together to drive forward on this agenda. **Building Community Cohesion**: excellent progress on the Prevention of Extremism (PVE) agenda, ESOL and Inter-faith working group. The street level task force has concluded its interim work with MANERP and lessons learnt will assist in progressing matters across the city and helping to further empower communities..

| Creating Opportunities, Tackling Inequalities (OI) | | | | | |
|--|----------------|-------|--|--|--|
| Denise Radley | September 2008 | Amber | | | |

The process of finalising action plans for the delivery of the outcomes has helped to critically review each target and our delivery plans. The delivery challenge session provided further clarity with an overview of risks and issues for the block overall. Follow up discussions to the delivery summit resulted in the Lead Director and Outcome Lead Officers estimating a 70% confidence level overall in relation to delivering this block with a 40% to 100% estimated confidence range across the targets. There are still significant risks attached to targets without proxy measures. A session with the Executive Members for Children's Services & Adult Social Care and Health has ensured better political oversight of the delivery plans and risks. RAG ratings have shifted in September, regenerating neighbourhoods has moved from green to red reflecting concerns around the neighbourhood agenda, improving health has moved from amber to red as targets with no data available have now been recategorised. Skills and

education has however improved from red to amber reflecting updated data received.

Creating the UK's Environment Capital (EC)Trevor GibsonSeptember 2008Green

Positive progress has continued on all four outcomes in the Environment Capital priority.

"Travelchoice" week, aimed at encouraging local residents to shift to more sustainable travel modes, received widespread coverage in the local media following exhibitions and a Peterborough City Council (PCC) staff car-free day. It is intended to encourage wider commitment from partners to Department for Transport targets and there is a very encouraging shift away from children travelling to school by car.

Action planning is nearing completion with regard to promoting the Eco-Innovation centre and Enviro-Cluster which, despite the economic downturn, is increasing at target levels. Public perception of the councils waste management services is improving. The Environment Capital Partnership focussed on sustainable transport at its September meeting and also approved the allocation of £75K LPSA reward grant to a range of prioritised projects aimed at achieving LAA outcomes.

| Substantial & Truly Sustainable Growth (GO) | | | | | |
|---|----------------|-----|--|--|--|
| Steve | September 2008 | Red | | | |
| Compton | | | | | |
| | | | | | |

The effects of the credit crunch and the deepening recession are beginning to manifest themselves in the market place with the inevitable consequential concerns on the deliverability of economic and housing targets set in the LAA 2008/11.

Despite this, key work is progressing in completing the necessary research to underpin some of the targets although further work is still needed and will be dependent upon availability of funding resources to support this.

OP continues to recruit and grow its team and is busy finalising the overall strategic growth framework with Peterborough City Council to set a clear and responsive growth delivery function in the city.

| Creating Strong & Supportive | | Creating the UK's |
|--|---|---|
| Communities (SSC) | | Environment Capital (EC) |
| Paul Phillipson | | Trevor Gibson |
| Making Peterborough Safer (SSC01) | G | Overall G Consumption of |
| | | Natural Resources (EC01) |
| Building Community Cohesion (SSC02) | A | Increasing Use of G Sustainable Transport (EC02) |
| Empowering Local Communities (SSC03) | R | Growing our G Environmental Business Sector (EC03) |
| Building Pride in Peterborough (SSC04) | R | MakingGPeterboroughCleaner & Greener(EC04) |

| Creating Opportunities, Tackling Inequalities (OI) | | Substantial & Truly Sustainable Growth (GO) | |
|---|---|---|-----|
| Denise Radley | | Steve Compton | 00) |
| Regenerating Neighbourhoods (Ol01) | R | Increasing Economic Prosperity (GO01) | R |
| Improving Health (OI02) | R | Creating Better Places to Live (GO02) | G |
| Supporting Vulnerable People (Ol03) | А | Building the Infrastructure of the Future (GO03) | А |
| Improving Skills in Education (Ol04) | A | Safe, Vibrant City & Neighbourhood Centres (GO04) | R |

Outcome Comments

| Outcome | | | | | | |
|--|--|--|--|--|---|---|
| | Making Peterborough Safer (SSC01) | | | Building Community Cohesion (SSC02) | | |
| Steve Welby | September 2008 | Green | | Jawaid Khan | September 2008 | Amber |
| Steve weindSeptemberAnder20082008Serious Acquisitive Crime remains a challenging area of business for the partnership. It is currently showing amber on the RAG scale with the reductions required only just being met. The risk of maintaining performance in this area was the basis of a referral to the GPP Solution Centre to examine vehicle crime – the most significant proportion of Serious Acquisitive Crime. This 13 week process started on 06 October with a | | | | | and Project which has be between April and to the neighbourhood d. Detailed work to take d action against the ed by the Action Group o enhance inter-faith ntity course has been and October, 2008. 18 ground have completed e new 'champions' to will be followed up over s. has been organised with ht focus to the language in settled communities. n assistance of a multi- e action plan is intended ard in December 2008. the consultant has been of fit in the 5+2 objectives ositive support at the GO-East on 14 October rough in relation to PVE | |
| | | | | Duilding | Dride in Deterher | www.h (00004) |
| - | ng Local Commun | | | | Pride in Peterbo | |
| Adrian Chapman | September 2008 | Red | | Kevin Tighe | September 2008 | Red |
| identified for this Neighbourhoods at forward this forwar management cha programme is unde neighbourhood set will deliver recc implementation tak workshop has been future delivery and g The workshop neighbourhood/ partners, and will als Investment Strate Street Leaders sc Peterborough. The report environmer deep rooted proble already and we hav city. The 10 th Weel start – to cover Woo excellent response help to engender a PCC continue to Voluntary Service | rd with immediate eff anges at PCC, a focu erway to review our a rvices and reaching ommendations by Ch ing place from Janua arranged for mid-No governance of neighb will include OLOs wi community activity a so focus on the future egic Partnership (NIS heme is being rolled e scheme, which recr ntal decline and ASB em, has been trialled we recruited over 100 k of Action is being p bodston/ Fletton: Weel e to community calls feeling of responsive o support the Peterbo ces (PCVS) infrastruct | Chapman, Head of council (PCC) is taking ect. As part of senior used transformation approach to delivering our communities. This ristmas 2008 with ary 2009. A high level ovember to discuss the ourhood management. th a connection to s well as other key of the Neighbourhood GP). The successful out to other areas in uits local volunteers to before it becomes a in a number of areas volunteers across the lanned for an October ks of Action provide an for action, and should eness and local pride. orough Council for | | Strategic – a proj a virtual stakehol Pride in Peterboro 2008. Perception consultants delive September 2008 new PR consultan plans. Neighl Investment comm positioned to delive date – 10 October a random section of Value and will p assessment purp place in the East community engag for the end of Oc pilot scheme has October across a project is on targ the city museu Dogsthorpe an conducted a num | ect officer has now l der group and a ster ough. Invitations wil Peterborough is on ering four days of crea- tering four days of the creater of walk abouts a | rd to the targets set. been assigned to create ering group for Building I be sent out in October target with the specialist eative workshops during g Plan is on target with nate the cities marketing w of Neighbourhood I to ensure that it is best ome (review completion arvey being posted out to zens. This replaces Best rmation to the CLG for w a Week of Action take in its usual emphasis on tion. Another is planned odston. Street Leaders I is due to roll-out on 1 The Cultural Olympiad vorkshops being held at entres in the Greater eatre Group NIE has along Lincoln Road and de contact with a number in the area. |

| Overall Consu | mption of Natural | Resources (EC01) | Increasing Us | se of Sustainabl | e Transport (EC02) |
|--|---|--|--|---|---|
| Paul Pace | September 2008 | Green | Teresa Wood | September 2008 | Green |
| In the first six r recycling perforn city which is Currently work i the environmer across the city this work under " | excellent news for partnership. is ongoing to co-ord ntal educational wor . This will help us m | we have seen our recycling across the the city and the inate and record all k that is carried out naximise the effect Focused Education" | events includ Challenge, a Also, as part Travel Exhibit Saturday 20 Peterboroug The Department travel to school | e a photo competend a poster comp of Travelchoice W ion in Cathedral S September and a gh City Council st September 20 | eased NI 198 Mode o evidenced excellent |
| Growing our En Gareth Jones | vironmental Busin September 2008 | ess Sector (EC03) Green | Making Peter David Denson Martin Bake | & Septem | e <mark>r & Greener (EC04)</mark> ber <mark>Green</mark> |
| build upon the EnviroCluster a Peterborougl business | alizing our action pla work of the Eco In nd the E5xpo which h as <i>the</i> location for ses to relocate to or | novation Centre, will help promote environmental start-up in. | The first six r forward travel in through the su Direct via t Measures | nonths of this yea n satisfaction leve rvey results colle he Bulky Waste (on the improvem | ar show a significant els in Street Cleansing cted by Peterborough Collection service. ents to street and |

It is predicted that there may be a period of slow growth through these tough economic times when businesses may be reluctant to set-up or relocate, though we are currently on-target. Measures on the improvements to street and environmental cleanliness have on the whole performed well. A lower than anticipated performance on levels of detritus locally is still higher than the national average. In addition the cleansing regime has been reviewed and changed to help improve performance with additional resource deployed. By the end of the year it is anticipated that this figure will reach the target of 17%.

| | ating Neighbourh | oods (OI01) |
|--|--|---|
| Claire Higgins | September | Red |
| | 2008 | |
| common with reinvigoration of t high on the list of Chapman. A wor for mid November economic downtu the achievabilit employment (this and work is underw with large emplo fundamental issue and their location there is a detailed a reliant on grant fu plans for boo requirements. T Opportunities | n other outcomes, we he neighbourhood ag of priorities for Paul P kshop to kick-start th . In the meantime the urn will undoubtedly a y of NI 153 in terms of will also impact on th vay to address this jo oyers). The availabiliti e both in terms of ind . NI187 is more achi- action plan in place a nding. Work is unde th indicators together "he Priority Lead Dire & Inequalities are me | genda which is clearly Phillipson and Adrian his has been arranged e impact of the present also have an effect on of the availability of he adult skills agenda intly and in conjunction ty of data is another lividuals seeking work evable at present and although some of this is rway to finalise action r with resourcing ector and OLO's for eeting Councilllors brief them on progress |

| Supporting Vulnerable People (OI03) | | | | |
|---|---|---|--|--|
| Jo Wright- | September 2008 | Amber | | |
| Lakin | | | | |
| We have establis fundamental to increased awarene will improve acce groups. This will th numerous indica comm Indicator Leads have the LAA Delivery S are aware of the or Engagement wi ongoing, as the lev across the indica successful achieve this outcome area demographic press care funding and e developm There is a need to health service use area does not cor have reviewed sub supports this view | hance continues to refle- shed that delivery of Ind the success of this outdo ess and choice of servi- ss and support for a nu- herefore be a key area ators, and the high leven hitted to this work reflec- ve been compiling infor Summit, which should en- agoing work and how the thethe voluntary and co- vel of engagement to d ator set, and their contri- ement. There are som which cannot be mitigal sures and the national ne- eligibility. We will howe ents and their impacts amend the trajectory to la missions from other Lo , and work is ongoing the rajectory using this dat | dividual Budgets is come area, as the ces through the Hub imber of vulnerable of focus in achieving el of staff resource cts this. mation in advance of ensure that partners ney can be involved. ommunity sector is ate has been varied ibution is critical to e risks to delivery of ted against, including review of adult social ever monitor national on delivery. or numbers of mental the new lead in this be reasonable. We ical Authorities which to develop a revised | | |

| Improving Health (Ol02) | | | | | |
|---|-------------------|-----|--|--|--|
| Sue Mitchell | September 2008 | Red | | | |
| Overall the performance of the Improving Health target indicators has declined since August. This is due to a number of reasons: some indicators are only reported annually, a number are still subject to no data being available yet and a routine delay in data return. | | | | | |
| Training for the CVD risk register software (NI121) for the analysis of patient lists (32 -74 years) was completed in September. The Department of Health Teenage Pregnancy National Support Team undertook a review of the teenage pregnancy strategy and partnership (NI112) in September. Their recommendations will be incorporated into future activity. The Healthy Towns Bid, which will impact on a number of Improving Health target indicators, reached the second stage of the bidding process. Final outcome of the £6m project bid (£3m matched funding) will be announced in | | | | | |

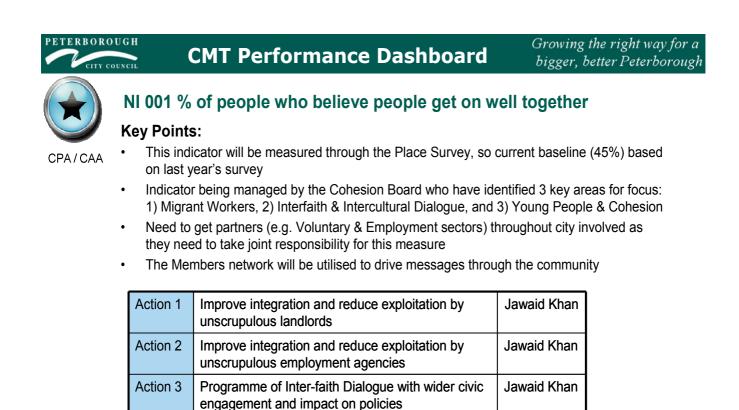
| Improving Skills in Education (OI04) | | | | | | |
|---|---|---|--|--|--|--|
| Mel Collins | September 2008 | Amber | | | | |
| | · · · · · · · · · · · · · · · · · · · | | | | | |
| | | for 2008 show that the | | | | |
| | | %. Peterborough has | | | | |
| | | pared with the national | | | | |
| | vement in the target o | od Peterborough has | | | | |
| | se over the same peri | | | | | |
| | lid not achieve the tar | | | | | |
| | | p was closed by 2.6% | | | | |
| | 5% in 2007 to 33% in 2 | | | | | |
| | | For the first time in 4 | | | | |
| | some improvements i | | | | | |
| | and Writing results in | by the NA and our SN. | | | | |
| | | NA, as national results | | | | |
| remained the | same as 2007. Boys | b' performance has | | | | |
| improved in ne | early all areas, most n | oticeably in reading | | | | |
| | ting (+3%), whereas r | | | | | |
| | L3 results overall are | | | | | |
| | | and maths; boys have 6), writing (+2.7%) and | | | | |
| | | creased in comparison | | | | |
| with last year. exc | ept in L3 maths. KS2 | data is still incomplete | | | | |
| especially for N | laths. Early un-valida | ated data for English | | | | |
| shows a 1% incr | ease on last year (wit | h reading up by 1.6% | | | | |
| | | s and Science show a | | | | |
| | ata for Maths is still ve | | | | | |
| | | Aths scores. Currently | | | | |
| data still shows 20 absent pupils for English and 75 absent pupils for Maths. Un-validated and incomplete KS3 data | | | | | | |
| reveals increases in L5 English and Maths on last year | | | | | | |
| although the results remain well below the NA. Outcomes are | | | | | | |
| | broadly in line with 2007, but at level 5+ the gap between LA | | | | | |
| | | n 5 of the 6 indicators. | | | | |
| Significant impro | increase. | comes showing a 4% | | | | |
| | 11016436. | | | | | |

| moreasing | g Economic Pros | perity (GO01) | Creating Better Places to Live (GO02) | | |
|--|---|---|--|--|---|
| Will Spinner | September 2008 | Red | Rosemary Woodland | September 2008 | Green |
| and fragile busin significant challer target where th deficit of 250 The national ecor on average wage the workford processing jo The draft delivery negotiation with k December 2008 design appropr Business Suppor representatives support organ | ess confidence, P nge in meeting the le latest projection 0 people moving i nomic situation wil growth, the more ce is employed in bbs at the bottom e spectrum. y action plan for th ey partners. The r will be to identify iate interventions. t and Enterprise g from many public isations, is now er | a lalso have a bearing so as some 27% of elementary and and of the wages is Outcome is under next phase of work to gaps in activity and The Peterborough roup, which includes ly-funded business | with the cont target. It is less private sect building rates as the 200 completion fig Work commen Stock 0 Peterborough end January 2 | inued expectation se easy to assess to or housing, despite will slow as a resu 8/09 overall housin ures to date are no with those for 20 ced on 17 Septem Condition Survey co of City Council. The 2009. This will pro | ber 2008 on a Housing ommissioned by e final report is due by vide a robust baseline 'eterborough living in |
| Phil Harker A number of reso managed to en outcome. Key a) NI 188 assessme initiate Negotiatio | September 2008 ource issues remansure continued progress relative frinction indicators are: – Funding secure ent work and an action of that will completed ons with PCC and | o the two primary d for the UK CLIP tive project has been e February 2009. PCT will commence | Steve Bowye Recruitme Peterboroug elements of th key initia Progress is following pos session of th | r September 20 nt is currently under n (OP) to provide k ne action plan. Once trives currently on the s being made on the itive engagement a e Performance Hu | rhood Centres (GO04 Red erway in Opportunity sey resources to deliver ce these are embedded hold can progress. The indicator data sets at the recent Challenge b. It is anticipated that ext round of reporting. |
| adap b) NI 167 – complete now a ke Overall, it is con: | tation into busines targets still requir which need fundin y priority that need end Novembe sidered that this o | e additional work to g to achieve. This is ds to be resolved by r 2008. utcome is on target me resource issues | Key deliverat | les are running to realm implemer | programme (e.g. publion ntation). |

Action 4

Action 5

Recommendation:



7th Oct 2008

Need to ensure the work in this area is robust . Indicator to be re-presented to Corporate

Jawaid Khan

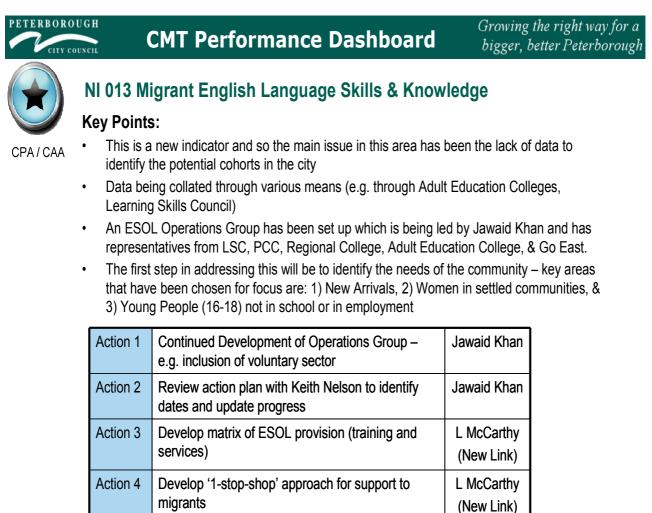
Jawaid Khan

Programme to improve inter-cultural dialogue

Establishing cohesion programmes for schools

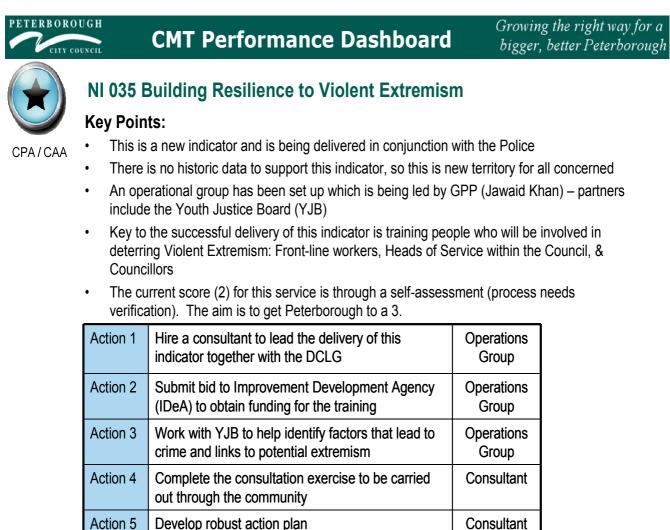
Management Team in December with updated action plans.

through festivals and shared events

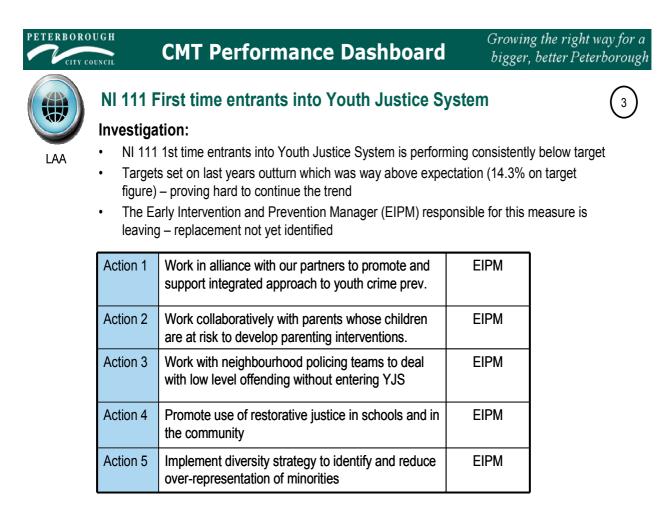


• More work needs to be done in this area to ensure there is a robust action plan in place to deliver this indicator. Ito be re-presented to CMT in December with updated action plans...

7th Oct 2008



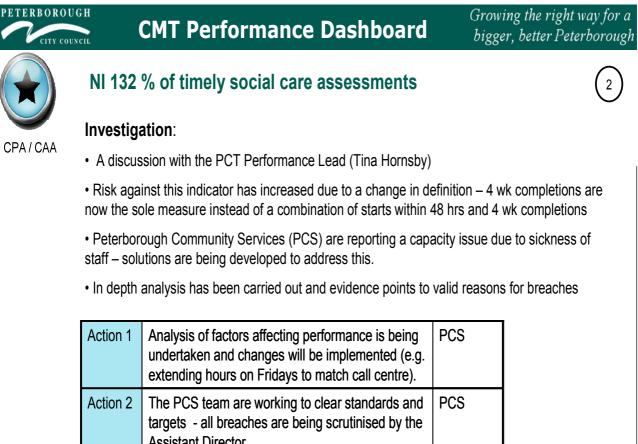
• More work needs to be done in this area to ensure there is a robust action plan in place to deliver this indicator. Ito be re-presented to CMT in December with updated action plans...



 If performance off target continues then further analysis and re-review will be required – will need to follow progress on replacement of Early Intervention and Prevention Manager

BACK

9th Sept 2008



| | Assistant Director. | |
|----------|--|-----|
| Action 3 | Process issues around Occupational Therapy are being investigated. | PCS |

· Further analysis not required on the current position but will need to monitor

BACK

9th Sept 2008

| PETERBOROU | CMT Dashboard | Growing the right way for a bigger, better Peterborough | |
|---|--|---|--|
| NI 181 Time taken to process Benefit Claims | | | |
| | Investigation | | |
| CPA / CAA | A discussion with the Interim Revenues & Benefits Manager (Shirley Pleszkan), & the Benefits Manger (Geoff Rudd) | | |
| | Clarification for the peaks in performance in the early part of | the year. Main reasons were: | |
| | Staff on leave due to holidays (bank holidays) | | |
| | Increase in the number of notifications received (due to | o yearly increases in rent) | |
| | Staff on training course for new 'Local Housing Allowar | nce' guidance | |

There is a 4 week lag in the processing to affect the numbers

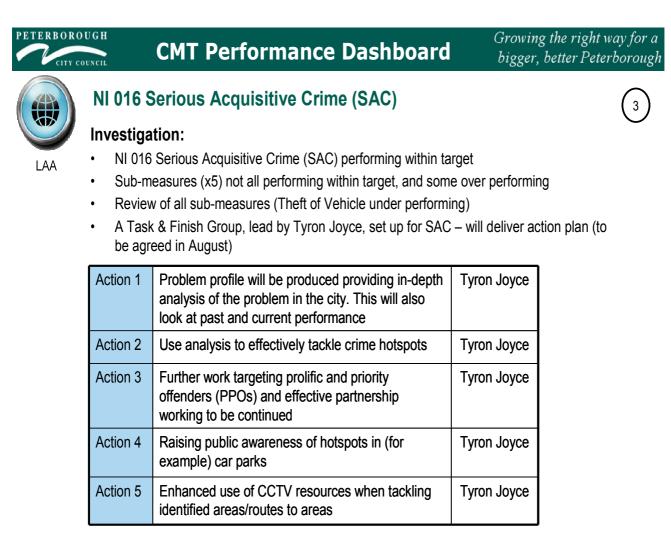
| Action 1 | Taken on 2 agency staff to deal with backlogs | Shirley Pleszkan |
|----------|---|----------------------------------|
| Action 2 | Restructuring the current set of 4 teams to 3 teams | Shirley Pleszkan |
| Action 3 | Looking at alternative working arrangements e.g. home-working and agile working | Shirley Pleszkan / Geoff Rudd |
| Action 4 | Improving Efficiency with the use of EDRMS | Shirley Pleszkan |

Recommendation:

• No further in depth diagnosis required but need to keep an eye on performance to see if actions stated below take effect

BACK

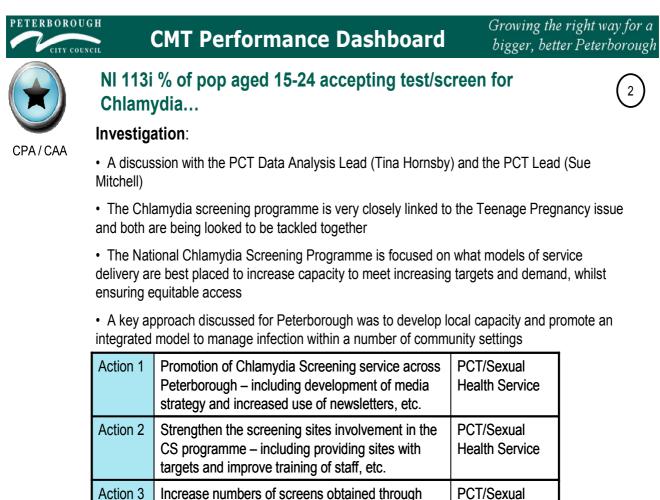
1st July 2008



 Further analysis required – part of Critical Issue (CI003 – Crime Levels High) which will be reviewed in CMT on 9th September

BACK

29th July 2008



BACK

Service improvement being delivered in conjunction with TP – no further analysis at this stage
 29th July 2008

Health Service

Outreach – including the employment of part time

staff to deliver continuity across programme

75

This page is intentionally left blank